Yealink

USB Touch Screen MTouch



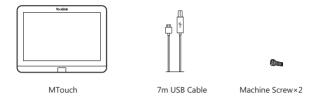
English | 简体中文

Quick Start Guide (V1.1)

Table of Contents

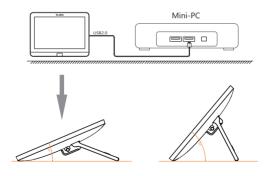
English	•••••	
简体中文		 3

Package Contents



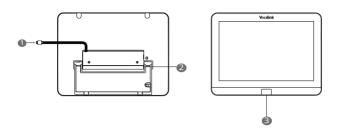
MTouch Installation

You can place the system on the conference room table and the touch screen is adjustable to accommodate your specific ergonomic needs.



The stand can be adjusted from 23 to 50 degrees.

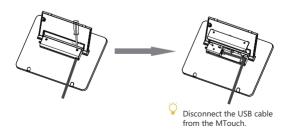
Hardware Interface Instructions



- USB Cable: connect to the mini-PC. And the MTouch is powered by mini-PC.
- 3.5mm Headset: connect to a headset.
- Motion Sensor: The motion detection sensor, integrated in the front of the device, is to automatically wake up the Yealink MVC system and light up the touch screen when the person approaches the touch screen.

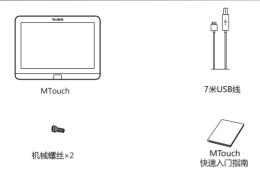
Disassembling the MTouch

You can disassemble the MTouch to replace other new one.



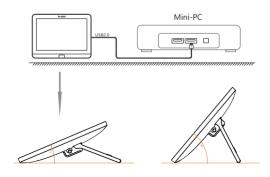
2

包装清单



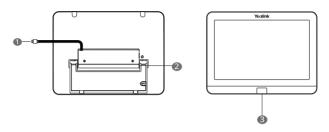
安装MTouch

你可以将MTouch置于会议室桌面,MTouch可以调节至需要的角度。



3

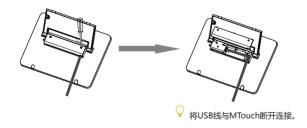
硬件接口介绍



- ① USB线: 连接到mini-PC, MTouch由mini-PC供电。
- 2 3.5毫米耳机接口: 连接到耳机。
- 人体运动侦测传感器: 当探测到人靠近MTouch时,自动 唤醒Yealink MVC系统设备。

拆卸MTouch

如有需要,你可以将MTouch拆卸以更换新的MTouch设备。



-

Regulatory Notices

Operating Ambient Temperatures

- rating temperature: +32 to 104°F (0 to 40°C) Relative humidity: 5% to 90%, noncondensing
- ●Storage temperature: -22 to +160°E (-30 to +70°C)
- Warranty

Our product warranty is limited only to the unit itself, when used normally in accordance with the operating instructions and the system environment We are not liable for damage or loss resulting from the use of this product, or for any claim from a third party. We are not liable for problems with Yealink device arising from the use of this product; we are not liable for financial damages, lost profits, claims from third parties, etc., arising from the use of this product

Explanation of the symbols

- DC symbol
- == is the DC voltage symbol.
- WEEE Warning symbol

To avoid the potential effects on the environment and number house as a result of the presence of hazardous substances in electrical and electronic To avoid the potential effects on the environment and human health

electronic equipment, end users of electrical and electronic equipment should understand the meaning of the crossed-out wheeled him symbol. Do not dispose of WEEE as unsorted municipal waste and have to collect such WEEE separately

Restriction of Hazardous Substances Directive (RoHS) This device complies with the requirements of the EU RoHS Directive Statements of compliance can be obtained by contacting support@yealink.co

Safety Instructions Save these instructions. Read these safety instructions before use

A General Requirements

- Before you install and use the device, read the safety instructions carefully and observe the situation during operation.
- During the process of storage, transportation, and operation, please always keep the device dry and clean, avoid collision and crash
- · Please attempt not to dismantle the device by yourself. In case of any discrepancy, please contact the appointed maintenance center for repair
- Please refer to the relevant laws and statutes while using the device. Legal rights of others should be respected as well.

A Environmental Requirements

- Place the device at a well-ventilated place. Do not expose the device
- under direct sunlight.
- · Keep the device dry and free of dusts . Do not place the device on or near any inflammable or fire-vulnerable
 - object, such as rubber-made materials. Keep the device away from any heat source or bare fire, such as a candle.

or an electric heater ♠ Operating Requirements

- Do not let a child operate the device without quidance.
- Do not let a child play with the device or any accessory in case of accidental swallowing
- Please use the accessories provided or authorized by the manufacture . The power supply of the device shall meet the requirements of the input
- voltage of the device. Please use the provided surge protection power socket only Before plugging or unplugging any cable, make sure that your hands are
- ompletely dry Do not spill liquid of any kind on the product or use the equipment ne. water, for example, near a bathtub, washbowl, kitchen sink, wel
- basement or near a swimming pool. · During a thunderstorm, stop using the device and disconnect it from the power supply. Unplug the power plug and the Asymmetric Digital Subscriber Line (ADSL) twisted pair (the radio frequency cable) to avoid
- lightning strike.

- If the device is left unused for a rather long time, disconnect it from the
- power supply and unplug the power plug.

 When there is smoke emitted from the device, or some abnormal noise or smell, disconnect the device from the power supply, and unplug the power plug immediately.
- Contact the specified maintenance center for renain Do not insert any object into equipment slots that is not part of the
- product or auxiliary product. Before connecting a cable, connect the grounding cable of the device first. Do not disconnect the grounding cable until you disconnect all other cables

↑ Cleaning Requirements

- Before cleaning the device, disconnect it from the power supple
 Use a piece of soft, dry and anti-static cloth to clean the device
- · Keep the power plug clean and dry.

Troubleshooting

The unit cannot supply power to device other than Yealink device There is a bad connection with the plug. Clean the plug with a dry cloth

Connect it to another wall outlet

The usage environment is out of operating temperature range The cable between the unit and the Yealink device is connected incorrect

1 Connect the cable correctly You cannot connect the cable properly

1. You may have connected a wrong Yealink device. Use the correct power supply.

Some dust, etc., may be in the port 1. Clean the port.

Contact your dealer or authorized service facility for any further questions ECC Statement

is device complies with part 15 of the FCC Rules. Operation is subject to the following two conditions: (1) this device may not cause harmful interference, and (2) this

device must accept any interference received, including interference that may cause undesired operation. Any Changes or modifications not expressly approved by the party responsible for compliance could void the user's authority to operate the equipment.

IC Statement mplies with Industry Canada's licence-exempt RSSs. Operation

subject to the following two conditions: (1) this device may not cause interference; and (2) this device must accept any interference incl

cause undesired operation of the device. CAN ICES-3(B) Le présent appareil est conforme aux CNR d'Industrie Canada applicables aux appareils radio exempts de licence. L'exploitation est autorisée aux deux conditions suivantes

 l'appareil ne doit pas produire de brouillage; (2) l'utilisateur de l'appareil doit accepter tout brouillage radioélectrique subi même si le brouillage est susceptible d'en compromettre le

Contact Information

fonctionnement NMR-3/R

Made in China

YEALINK NETWORK TECHNOLOGY CO,LTD. 309. 3rd Floor, No.16, Yun Ding North Road, Huli District, Xiamen City, Fuilan, P.R. China YEALINK (EUROPE) NETWORK TECHNOLOGY B.

Strawinskylaan 3127, Atrium Building, 8th floor, 1077ZX Amsterdam, The Netherland: YEALINK (USA) NETWORK TECHNOLOGY CO., LTD. 999 Peachtree Street Suite 2300, Fulton, Atlanta, GA, 30309, USA

About Yealink

Yealink is a global leading provider of enterprise communication and collaboration solutions, offering video conferencing service to worldwide enterprises. Focusing on research and development, Yealink also insists on innovation and creation. With the outstanding technical patents of cloud computing, audio, video and image processing technology. Yealink has built up a panoramic collaboration solution of audio and video conferencing by merging its cloud services with a series of endpoints products. As one of the best providers in more than 140 countries and regions including the US, the UK and Australia, Yealink ranks No.1 in the global market share of SIP phones shipments.

Technical Support

Visit Yealink WIKI (http://support.yealink.com/) for the latest firmware, quides, FAQ, Product documents, and more. For better service, we sincerely recommend you to use Yealink Ticketing system (https://ticket.yealink.com) to submit all your technical issues





Web: www.yealink.com Copyright ©2019 YEALINK(XIAMEN) NETWORK TECHNOLOGY CO.,LTD.All rights reserved.